CS276

Information Retrieval and Web Search Pandu Nayak and Prabhakar Raghavan Lecture 7: Scoring and results assembly

Lecture 6 – I introduced a bug

In my anxiety to avoid taking the log of zero, I rewrote

 $w_{t,d} = \begin{cases} 1 + \log_{10} tf_{t,d}, & \text{if } tf_{t,d} > 0\\ 0, & \text{otherwise} \end{cases}$

as $w_{t,d} = \begin{cases} \log_{10} (1 + tf_{t,d}), & \text{if } tf_{t,d} > 0 \\ 0, & \text{otherwise} \end{cases}$

In fact this was unnecessary, since the zero case is treated specially above; net the FIRST version above is right.

Ch. 6

Recap: tf-idf weighting

 The tf-idf weight of a term is the product of its tf weight and its idf weight.

$$W_{t,d} = (1 + \log_{10} tf_{t,d}) \times \log_{10}(N/df_t)$$

- Best known weighting scheme in information retrieval
- Increases with the number of occurrences within a document
- Increases with the rarity of the term in the collection

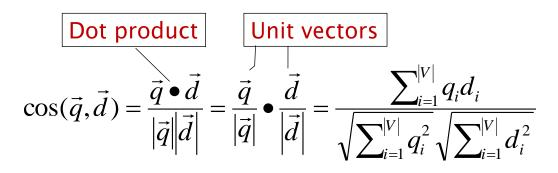
Ch. 6

Recap: Queries as vectors

- Key idea 1: Do the same for queries: represent them as vectors in the space
- Key idea 2: Rank documents according to their proximity to the query in this space
- proximity = similarity of vectors

Ch. 6

Recap: cosine(query,document)



 $\cos(\overrightarrow{q}, \overrightarrow{d})$ is the cosine similarity of \overrightarrow{q} and \overrightarrow{d} ... or, equivalently, the cosine of the angle between \overrightarrow{q} and \overrightarrow{d} .

Ch. 7

This lecture

- Speeding up vector space ranking
- Putting together a complete search system
 - Will require learning about a number of miscellaneous topics and heuristics

Sec. 6.3.3

Computing cosine scores

COSINESCORE(q)

- 1 float Scores[N] = 0
- 2 float Length[N]
- 3 for each query term t
- 4 **do** calculate $w_{t,q}$ and fetch postings list for t
- 5 **for each** $pair(d, tf_{t,d})$ in postings list
- 6 **do** Scores[d]+ = $w_{t,d} \times w_{t,q}$
- 7 Read the array Length
- 8 for each d
- 9 **do** Scores[d] = Scores[d]/Length[d]
- 10 return Top K components of Scores[]

Efficient cosine ranking

- Find the K docs in the collection "nearest" to the query ⇒ K largest query-doc cosines.
- Efficient ranking:
 - Computing a single cosine efficiently.
 - Choosing the K largest cosine values efficiently.
 - Can we do this without computing all N cosines?

Efficient cosine ranking

- What we're doing in effect: solving the K-nearest neighbor problem for a query vector
- In general, we do not know how to do this efficiently for high-dimensional spaces
- But it is solvable for short queries, and standard indexes support this well

Special case – unweighted queries

- No weighting on query terms
 - Assume each query term occurs only once
- Then for ranking, don't need to normalize query vector
 - Slight simplification of algorithm from Lecture 6

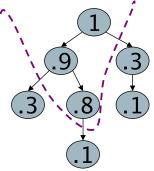
Sec. 7.1

Computing the *K* largest cosines: selection vs. sorting

- Typically we want to retrieve the top K docs (in the cosine ranking for the query)
 - not to totally order all docs in the collection
- Can we pick off docs with *K* highest cosines?
- Let J = number of docs with nonzero cosines
 - We seek the K best of these J

Use heap for selecting top K

- Binary tree in which each node's value > the values of children
- Takes 2J operations to construct, then each of K "winners" read off in 2log J steps.
- For J=1M, K=100, this is about 10% of the cost of sorting.



Bottlenecks

- Primary computational bottleneck in scoring: <u>cosine</u> <u>computation</u>
- Can we avoid all this computation?
- Yes, but may sometimes get it wrong
 - a doc not in the top K may creep into the list of K output docs
 - Is this such a bad thing?

Sec. 7.1.1

Cosine similarity is only a proxy

- User has a task and a query formulation
- Cosine matches docs to query
- Thus cosine is anyway a proxy for user happiness
- If we get a list of K docs "close" to the top K by cosine measure, should be ok

Generic approach

- Find a set A of contenders, with K < |A| << N</p>
 - A does not necessarily contain the top K, but has many docs from among the top K
 - Return the top K docs in A
- Think of A as pruning non-contenders
- The same approach is also used for other (noncosine) scoring functions
- Will look at several schemes following this approach

Index elimination

- Basic algorithm cosine computation algorithm only considers docs containing at least one query term
- Take this further:
 - Only consider high-idf query terms
 - Only consider docs containing many query terms

Sec. 7.1.2

High-idf query terms only

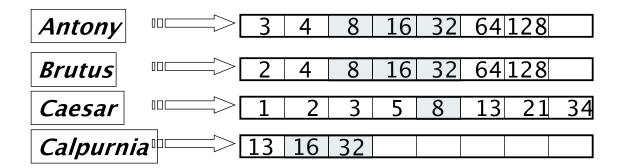
- For a query such as catcher in the rye
- Only accumulate scores from *catcher* and *rye*
- Intuition: *in* and *the* contribute little to the scores and so <u>don't alter rank-ordering much</u>
- Benefit:
 - Postings of low-idf terms have many docs → these (many) docs get eliminated from set A of contenders

Docs containing many query terms

- Any doc with at least one query term is a candidate for the top K output list
- For multi-term queries, only compute scores for docs containing several of the query terms
 - Say, at least 3 out of 4
 - Imposes a "soft conjunction" on queries seen on web search engines (early Google)
- Easy to implement in postings traversal

Sec. 7.1.2

3 of 4 query terms



Scores only computed for docs 8, 16 and 32.

Champion lists

- Precompute for each dictionary term t, the r docs of highest weight in t's postings
 - Call this the <u>champion list</u> for t
 - (aka <u>fancy list</u> or <u>top docs</u> for t)
- Note that r has to be chosen at index build time
 - Thus, it's possible that r < K</p>
- At query time, only compute scores for docs in the champion list of some query term
 - Pick the K top-scoring docs from amongst these

Exercises

- How do Champion Lists relate to Index Elimination? Can they be used together?
- How can Champion Lists be implemented in an inverted index?
 - Note that the champion list has nothing to do with small docIDs

Static quality scores

- We want top-ranking documents to be both *relevant* and *authoritative*
- Relevance is being modeled by cosine scores
- Authority is typically a query-independent property of a document
- Examples of authority signals
 - Wikipedia among websites
 - Articles in certain newspapers
 - A paper with many citations
 - Many bitly's, diggs or del.icio.us marks
 - (Pagerank)



Sec. 7.1.4

Modeling authority

- Assign to each document a *query-independent* <u>quality score</u> in [0,1] to each document *d*
 - Denote this by g(d)
- Thus, a quantity like the number of citations is scaled into [0,1]
 - Exercise: suggest a formula for this.

Net score

- Consider a simple total score combining cosine relevance and authority
- net-score(q,d) = g(d) + cosine(q,d)
 - Can use some other linear combination
 - Indeed, any function of the two "signals" of user happiness – more later
- Now we seek the top K docs by <u>net score</u>

Sec. 7.1.4

Sec. 7.1.4

Top K by net score – fast methods

- First idea: Order all postings by g(d)
- Key: this is a common ordering for all postings
- Thus, can concurrently traverse query terms' postings for
 - Postings intersection
 - Cosine score computation
- Exercise: write pseudocode for cosine score computation if postings are ordered by g(d)

Sec. 7.1.4

Why order postings by g(d)?

- Under g(d)-ordering, top-scoring docs likely to appear early in postings traversal
- In time-bound applications (say, we have to return whatever search results we can in 50 ms), this allows us to stop postings traversal early
 - Short of computing scores for all docs in postings

Sec. 7.1.4

Champion lists in g(d)-ordering

- Can combine champion lists with g(d)-ordering
- Maintain for each term a champion list of the r docs with highest g(d) + tf-idf_{td}
- Seek top-K results from only the docs in these champion lists

High and low lists

- For each term, we maintain two postings lists called high and low
 - Think of *high* as the champion list
- When traversing postings on a query, only traverse high lists first
 - If we get more than K docs, select the top K and stop
 - Else proceed to get docs from the *low* lists
- Can be used even for simple cosine scores, without global quality g(d)
- A means for segmenting index into two <u>tiers</u>

Impact-ordered postings

- We only want to compute scores for docs for which wf_{t,d} is high enough
- We sort each postings list by wf_{t,d}
- Now: not all postings in a common order!
- How do we compute scores in order to pick off top K?
 - Two ideas follow

1. Early termination

- When traversing t's postings, stop early after either
 - a fixed number of r docs
 - *wf*_{t,d} drops below some threshold
- Take the union of the resulting sets of docs
 - One from the postings of each query term
- Compute only the scores for docs in this union

2. idf-ordered terms

- When considering the postings of query terms
- Look at them in order of decreasing idf
 - High idf terms likely to contribute most to score
- As we update score contribution from each query term
 - Stop if doc scores relatively unchanged
- Can apply to cosine or some other net scores

Cluster pruning: preprocessing

- Pick \sqrt{N} *docs* at random: call these *leaders*
- For every other doc, pre-compute nearest leader
 - Docs attached to a leader: its followers;
 - <u>Likely</u>: each leader has ~ \sqrt{N} followers.

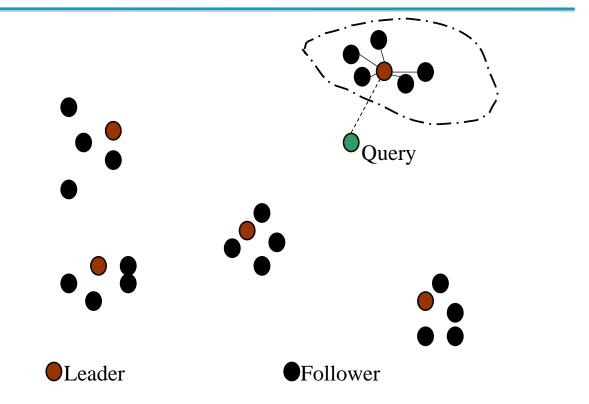
Sec. 7.1.6

Cluster pruning: query processing

- Process a query as follows:
 - Given query Q, find its nearest leader L.
 - Seek K nearest docs from among L's followers.

Sec. 7.1.6

Visualization



Sec. 7.1.6

Why use random sampling

- Fast
- Leaders reflect data distribution

General variants

- Have each follower attached to b1=3 (say) nearest leaders.
- From query, find b2=4 (say) nearest leaders and their followers.
- Can recurse on leader/follower construction.

Exercises

- To find the nearest leader in step 1, how many cosine computations do we do?
 - Why did we have \sqrt{N} in the first place?
- What is the effect of the constants b1, b2 on the previous slide?
- Devise an example where this is *likely to* fail i.e., we miss one of the K nearest docs.
 - *Likely* under random sampling.

Sec. 6.1

Parametric and zone indexes

- Thus far, a doc has been a sequence of terms
- In fact documents have multiple parts, some with special semantics:
 - Author
 - Title
 - Date of publication
 - Language
 - Format
 - etc.
- These constitute the <u>metadata</u> about a document

Fields

- We sometimes wish to search by these metadata
 - E.g., find docs authored by William Shakespeare in the year 1601, containing *alas poor Yorick*
- Year = 1601 is an example of a <u>field</u>
- Also, author last name = shakespeare, etc.
- Field or parametric index: postings for each field value
 - Sometimes build range trees (e.g., for dates)
- Field query typically treated as conjunction
 - (doc must be authored by shakespeare)

Sec. 6.1

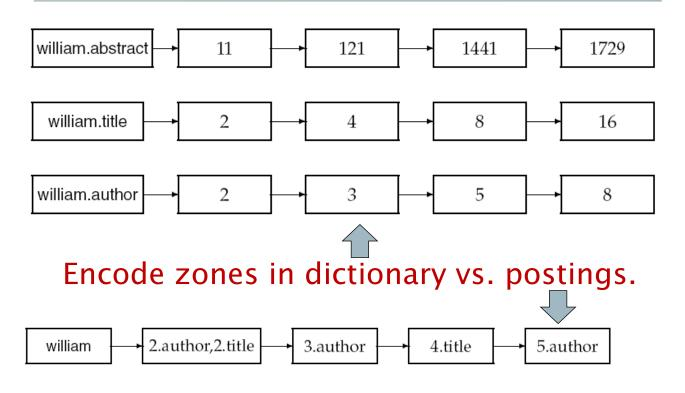
Zone

- A <u>zone</u> is a region of the doc that can contain an arbitrary amount of text, e.g.,
 - Title
 - Abstract
 - References ...
- Build inverted indexes on zones as well to permit querying
- E.g., "find docs with *merchant* in the title zone and matching the query *gentle rain*"

Sec. 6.1

Sec. 6.1

Example zone indexes



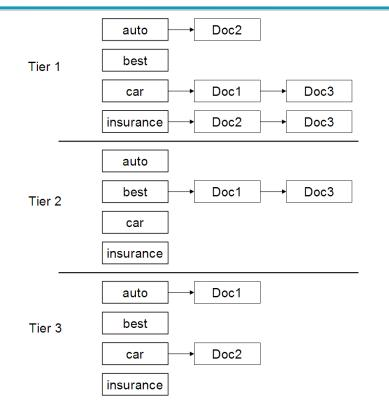
Sec. 7.2.1

Tiered indexes

- Break postings up into a hierarchy of lists
 - Most important
 - ...
 - Least important
- Can be done by g(d) or another measure
- Inverted index thus broken up into <u>tiers</u> of decreasing importance
- At query time use top tier unless it fails to yield K docs
 - If so drop to lower tiers

Sec. 7.2.1

Example tiered index



Sec. 7.2.2

Query term proximity

- Free text queries: just a set of terms typed into the query box – common on the web
- Users prefer docs in which query terms occur within close proximity of each other
- Let w be the smallest window in a doc containing all query terms, e.g.,
- For the query strained mercy the smallest window in the doc The quality of mercy is not strained is <u>4</u> (words)
- Would like scoring function to take this into account – how?

Query parsers

- Free text query from user may in fact spawn one or more queries to the indexes, e.g., query *rising interest rates*
 - Run the query as a phrase query
 - If <K docs contain the phrase rising interest rates, run the two phrase queries rising interest and interest rates
 - If we still have <K docs, run the vector space query rising interest rates
 - Rank matching docs by vector space scoring
- This sequence is issued by a <u>query parser</u>

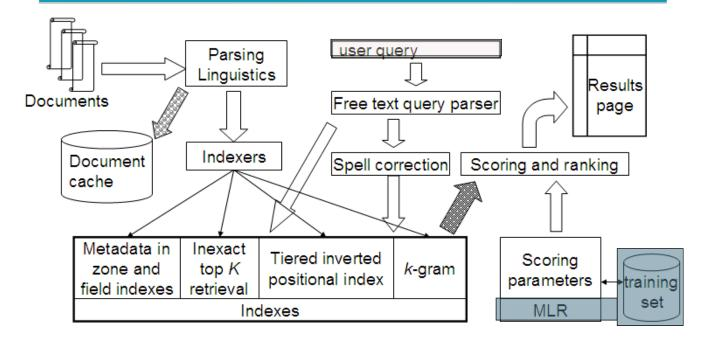
Sec. 7.2.3

Aggregate scores

- We've seen that score functions can combine cosine, static quality, proximity, etc.
- How do we know the best combination?
- Some applications expert-tuned
- Increasingly common: machine-learned
 - See May 19th lecture

Sec. 7.2.4

Putting it all together



Resources

IIR 7, 6.1