

# Machine learning for IR ranking This "good idea" has been actively researched – and actively deployed by major web search engines – in the last 7–10 years Why didn't it happen earlier? Modern supervised ML has been around for about 20 years... Naïve Bayes has been around for about 50 years...

# Machine learning for IR ranking There's some truth to the fact that the IR community wasn't very connected to the ML community But there were a whole bunch of precursors: Wong, S.K. et al. 1988. Linear structure in information retrieval. SIGIR 1988. Fuhr, N. 1992. Probabilistic methods in information retrieval. Computer Journal. Gey, F. C. 1994. Inferring probability of relevance using the method of logistic regression. SIGIR 1994. Herbrich, R. et al. 2000. Large Margin Rank Boundaries for Ordinal Regression. Advances in Large Margin Classifiers.

# Why weren't early attempts very successful/influential? Sometimes an idea just takes time to be appreciated... Limited training data Especially for real world use (as opposed to writing academic papers), it was very hard to gather test collection queries and relevance judgments that are representative of real user needs and judgments on documents returned This has changed, both in academia and industry Poor machine learning techniques Insufficient customization to IR problem Not enough features for ML to show value

#### adetion to injointation netrievar

## Why wasn't ML much needed?

- Traditional ranking functions in IR used a very small number of features, e.g.,
  - Term frequency
  - Inverse document frequency
  - Document length
- It was easy possible to tune weighting coefficients by hand
  - And people did
  - You students do it in PA3

#### Introduction to Information Retriev

## Why is ML needed now?

- Modern systems especially on the Web use a great number of features:
  - Arbitrary useful features not a single unified model
  - Log frequency of query word in anchor text?
  - Query word in color on page?
  - # of images on page?
  - # of (out) links on page?
  - PageRank of page?
  - URL length?
  - URL contains "~"?
  - Page edit recency?
  - Page loading speed
- The New York Times in 2008-06-03 quoted Amit Singhal as saying Google was using over 200 such features ("signals")

#### Simple example: Using classification for ad hoc IR Collect a training corpus of (q, d, r) triples Relevance r is here binary (but may be multiclass, with 3-7 values) Document is represented by a feature vector • $\mathbf{x} = (\alpha, \omega)$ $\alpha$ is cosine similarity, $\omega$ is minimum query window size lacktriangledown us the the shortest text span that includes all query words Query term proximity is an important new weighting factor Train a machine learning model to predict the class r of a documentquery pair example docID cosine score judgment query linux operating system penguin logo operating system runtime environment 37 37 0.032 relevant $\Phi_1$ $\Phi_2$ $\Phi_3$ $\Phi_4$ $\Phi_5$ $\Phi_6$ $\Phi_7$ 0.02 nonrelevan 238 0.043 relevant nonrelevan 1741 kernel laver 0.022 relevant



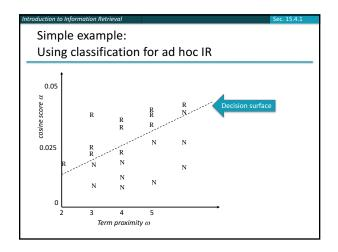
A linear score function is then

 $Score(d, q) = Score(\alpha, \omega) = a\alpha + b\omega + c$ 

And the linear classifier is

Decide relevant if  $Score(d, q) > \theta$ 

... just like when we were doing text classification



# More complex example of using classification for search ranking [Nallapati 2004]

- We can generalize this to classifier functions over more features
- We can use methods we have seen previously for learning the linear classifier weights

#### roduction to Information Retrieval

# An SVM classifier for information retrieval [Nallapati 2004]

- Let relevance score  $g(r|d,q) = \mathbf{w} \cdot f(d,q) + b$
- SVM training: want  $g(r|d,q) \le -1$  for nonrelevant documents and  $g(r|d,q) \ge 1$  for relevant documents
- SVM testing: decide relevant iff  $g(r|d,q) \ge 0$
- Features are not word presence features (how would you deal with query words not in your training data?) but scores like the summed (log) tf of all query terms
- Unbalanced data (which can result in trivial always-saynonrelevant classifiers) is dealt with by undersampling nonrelevant documents during training (just take some at random) [there are other ways of doing this – cf. Cao et al. later]

#### roduction to Information Retrieval

# An SVM classifier for information retrieval [Nallapati 2004]

- Experiments:
  - 4 TREC data sets
  - Comparisons with Lemur, a state-of-the-art open source IR engine (Language Model (LM)-based – see IIR ch. 12)
  - Linear kernel normally best or almost as good as quadratic kernel, and so used in reported results
  - 6 features, all variants of tf, idf, and tf.idf scores

# An SVM classifier for information retrieval [Nallapati 2004]

Train \ Test		Disk 3	Disk 4-5	WT10G (web)
TREC Disk 3	Lemur	0.1785	0.2503	0.2666
	SVM	0.1728	0.2432	0.2750
Disk 4-5	Lemur	0.1773	0.2516	0.2656
	SVM	0.1646	0.2355	0.2675

- At best the results are about equal to Lemur
  - Actually a little bit below
- Paper's advertisement: Easy to add more features
  - This is illustrated on a homepage finding task on WT10G:
    - Baseline Lemur 52% success@10, baseline SVM 58%
    - SVM with URL-depth, and in-link features: 78% success@10

# "Learning to rank"

- Classification probably isn't the right way to think about approaching ad hoc IR:
  - Classification problems: Map to an unordered set of classes
  - Regression problems: Map to a real value [Start of PA4]
  - Ordinal regression problems: Map to an ordered set of classes
    - A fairly obscure sub-branch of statistics, but what we want here
- This formulation gives extra power:
  - Relations between relevance levels are modeled
  - Documents are good versus other documents for query given collection; not an absolute scale of goodness

#### ntroduction to Information Retrieval

### "Learning to rank"

- Assume a number of categories *C* of relevance exist
  - These are totally ordered:  $c_1 < c_2 < ... < c_J$
  - This is the ordinal regression setup
- \* Assume training data is available consisting of document-query pairs represented as feature vectors  $\psi_i$  and relevance ranking  $c_i$
- We could do point-wise learning, where we try to map items of a certain relevance rank to a subinterval (e.g, Crammer et al. 2002 PRank)
- But most work does pair-wise learning, where the input is a pair of results for a query, and the class is the relevance ordering relationship between them

# Point-wise learning Goal is to learn a threshold to separate each rank y=1 y=2 y=3 y=3 y=3 y=3

 $b_2 \qquad b_2+1 \quad f(\mathbf{x}) = \langle \mathbf{w} \cdot \phi(\mathbf{x}) \rangle$ 

# Pairwise learning: The Ranking SVM

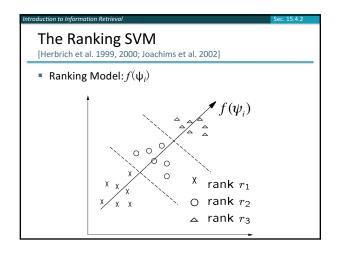
[Herbrich et al. 1999, 2000; Joachims et al. 2002]

- Aim is to classify instance pairs as correctly ranked or incorrectly ranked
  - This turns an ordinal regression problem back into a binary classification problem in an expanded space
- We want a ranking function f such that

$$c_i > c_k$$
 iff  $f(\psi_i) > f(\psi_k)$ 

- ... or at least one that tries to do this with minimal error
- Suppose that f is a linear function

$$f(\psi_i) = \mathbf{w} \cdot \psi_i$$



# The Ranking SVM

[Herbrich et al. 1999, 2000; Joachims et al. 2002]


• Then (combining  $c_i > c_k$  iff  $f(\psi_i) > f(\psi_k)$  and  $f(\psi_i) = \mathbf{w} \cdot \mathbf{\psi}_i$ ):


$$c_i > c_k$$
 iff  $\mathbf{w} \bullet (\psi_i - \psi_k) > 0$ 


Let us then create a new instance space from such pairs:

$$\Phi_u = \Phi(d_i, d_k, q) = \psi_i - \psi_k$$
 $z_u = +1, 0, -1 \text{ as } c_i > = < c_k$ 

- We can build model over just cases for which  $z_u = -1$
- From training data  $S = \{\Phi_{ij}\}$ , we train an SVM







ntroduction to Information Retrieval

#### Aside: The SVM loss function

The minimization

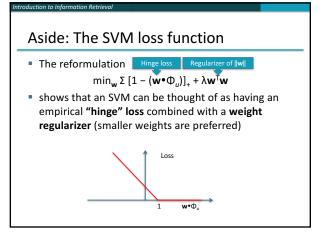
$$\min_{\mathbf{w}} \frac{1}{2} \mathbf{w}^\mathsf{T} \mathbf{w} + C \Sigma \xi_u$$
 and for all  $\Phi_u$  such that  $z_u < 0$ ,  $\mathbf{w} \bullet \Phi_u \ge 1 - \xi_u$ 

can be rewritten as

$$\min_{\mathbf{w}} (1/2C)\mathbf{w}^{\mathsf{T}}\mathbf{w} + \Sigma \xi_{u}$$
 and for all  $\Phi_{u}$  such that  $z_{u} < 0$ ,  $\xi_{u} \ge 1 - (\mathbf{w} \cdot \Phi_{u})$ 

Now, taking  $\lambda = 1/2C$ , we can reformulate this as  $\min_{\mathbf{w}} \Sigma \left[ 1 - (\mathbf{w} \bullet \Phi_u) \right]_+ + \lambda \mathbf{w}^\mathsf{T} \mathbf{w}$ 

Where [], is the positive part (0 if a term is negative)



duction to Information Retrieva

# Adapting the Ranking SVM for (successful) Information Retrieval

[Yunbo Cao, Jun Xu, Tie-Yan Liu, Hang Li, Yalou Huang, Hsiao-Wuen Hon SIGIR 2006]

- A Ranking SVM model already works well
  - Using things like vector space model scores as features
  - As we shall see, it outperforms standard IR in evaluations
- But it does not model important aspects of practical IR well
- This paper addresses two customizations of the Ranking SVM to fit an IR utility model

ntroduction to Information Retries

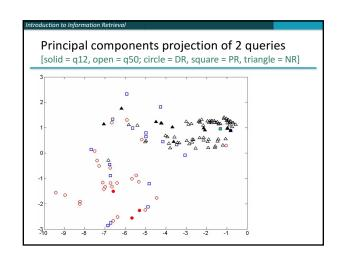
# The ranking SVM fails to model the IR problem well ...

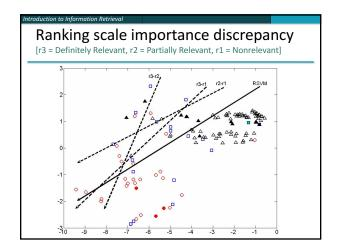
- Correctly ordering the most relevant documents is crucial to the success of an IR system, while misordering less relevant results matters little
  - The ranking SVM considers all ordering violations as the same
- Some queries have many (somewhat) relevant documents, and other queries few. If we treat all pairs of results for queries equally, queries with many results will dominate the learning
  - But actually queries with few relevant results are at least as important to do well on

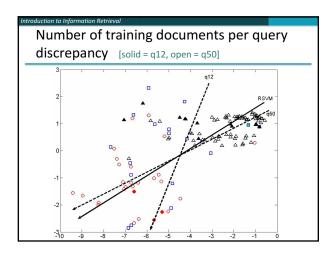
Introduction to Information Retrieva

# **Experiments use LETOR test collection**

- https://www.microsoft.com/en-us/research/project/letor-learning-rank-information-retrieval/
  - From Microsoft Research Asia
  - An openly available standard test collection with pregenerated features, baselines, and research results for learning to rank
- It's availability has really driven research in this area
- OHSUMED, MEDLINE subcollection for IR
  - 350,000 articles
  - 106 queries
  - 16,140 query-document pairs
  - 3 class judgments: Definitely relevant (DR), Partially Relevant (PR), Non-Relevant (NR)
- TREC GOV collection (predecessor of GOV2, cf. IIR p. 142)
  - 1 million web pages
  - 125 queries







# IR Evaluation Measures

- Some evaluation measures strongly weight doing well in highest ranked results:
  - MAP (Mean Average Precision)
  - NDCG (Normalized Discounted Cumulative Gain)
- NDCG has been especially popular in machine learned relevance research
  - It handles multiple levels of relevance (MAP doesn't)
  - It seems to have the right kinds of properties in how it scores system rankings

# Normalized Discounted Cumulative Gain (NDCG) evaluation measure

- Query: q;
- **DCG** at position m:  $N_i = Z_i \sum_{j=1}^{\infty} (2^{r(j)} 1)/\log(1 + j)$
- NDCG at position m: average over queries
- Example
  - (3, 3, 2, 2, 1, 1, 1) rank r
  - (7, 7, 3, 3, 1, 1, 1) gain  $2^{r(j)} 1$
  - (1, 0.63, 0.5, 0.43, 0.39, 0.36, 0.33) discount  $1/\log(1+j)$
  - (7, 11.41, 12.91, 14.2, 14.59, 14.95, 15.28)  $\sum_{i=0}^{\infty} (2^{r(i)} 1) / \log(1 + j)$
- Z<sub>i</sub> normalizes against best possible result for query, the above, versus lower scores for other rankings
  - Necessarily: High ranking number is good (more relevant)

# Recap: Two Problems with Direct Application of the Ranking SVM

Cost sensitivity: negative effects of making errors on top ranked documents

d: definitely relevant, p: partially relevant, n: not relevant ranking 1: p d p n n n n ranking 2: d p n p n n n


Query normalization: number of instance pairs varies according to query

q1: d p p n n n n q2: d d p p p n n n n n q1 pairs: 2\*(d, p) + 4\*(d, n) + 8\*(p, n) = 14 q2 pairs: 6\*(d, p) + 10\*(d, n) + 15\*(p, n) = 31

# These problems are solved with a new Loss function

 $\min_{\vec{w}} L(\vec{w}) = \sum_{i=1}^{l} \tau_{k(i)} \mu_{q(i)} \left[ 1 - z_i \left\langle \vec{w}, \vec{x}_i^{(1)} - \vec{x}_i^{(2)} \right\rangle \right]_+ + \lambda \left\| \vec{w} \right\|^2$ 

- τ weights for type of rank difference
  - Estimated empirically from effect on NDCG
- μ weights for size of ranked result set
  - Linearly scaled versus biggest result set



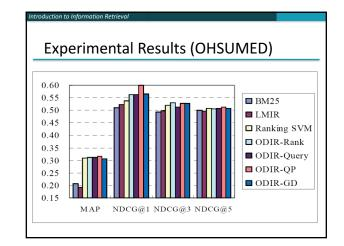
# **Optimization (Gradient Descent)**

$$\begin{split} &\frac{\partial L}{\partial \vec{w}} = \sum_{i=1}^{\ell} \frac{\partial l_i(\vec{w})}{\partial \vec{w}} + 2\lambda \vec{w}, \\ &where & \frac{\partial l_i(\vec{w})}{\partial \vec{w}} = \begin{cases} 0 & \text{if } z_i \left\langle \vec{w}, \vec{x}_i^{(1)} - \vec{x}_i^{(2)} \right\rangle \geq 1 \\ -z_i \tau_{k(i)} \mu_{q(i)}(\vec{x}_i^{(1)} - \vec{x}_i^{(2)}) & \text{if } z_i \left| \vec{w}, \vec{x}_i^{(1)} - \vec{x}_i^{(2)} \right\rangle < 1 \end{cases} \end{split}$$

$$\begin{aligned} & \underbrace{\text{Optimization (Quadratic Programming)}} \\ & \underset{\vec{w}}{\min} L = \underbrace{\sum_{i=1}^{\ell} \tau_{k(i)} \mu_{g(i)}}_{i} \left[ 1 - z_i \left\langle \vec{w}, \vec{x}_i^{(1)} - \vec{x}_i^{(2)} \right\rangle \right]_i + \lambda \|\vec{w}\|^2,}_{i} \\ & \underset{\vec{w}}{\min} M(\vec{w}) = \frac{1}{2} \|\vec{w}\|^2 + \underbrace{\sum_{i=1}^{\ell} \zeta_i}_{i} \xi_i \\ & \text{subject to } \xi_i \geq 0, \quad z_i / \underbrace{\vec{w}, \vec{x}_i^{(1)} - \vec{x}_i^{(2)}}_{i} \right\rangle \geq 1 - \xi_i \quad i = 1, \cdots, \ell \\ & \text{where } C_i = \underbrace{\tau_{k(i)} \mu_{g(i)}}_{2\lambda} \\ & \underset{\vec{a}}{\max} L_D = \sum_{i=1}^{\ell} \alpha_i - \frac{1}{2} \underbrace{\sum_{i=1}^{\ell} \sum_{j=1}^{\ell} \alpha_i \alpha_j z_i z_j}_{i} \left\langle \vec{x}_i^{(1)} - \vec{x}_i^{(2)}, \vec{x}_j^{(1)} - \vec{x}_i^{(2)} \right\rangle \\ & \text{subject to } 0 \leq \alpha_i \end{aligned}$$

### **Experiments**

- OHSUMED (from LETOR)
- Features:
  - 6 that represent versions of tf, idf, and tf.idf factors
  - BM25 score (IIR sec. 11.4.3)



# MSN Search [now Bing]

- Second experiment with MSN search
- Collection of 2198 queries
- 6 relevance levels rated:

Definitive 8990

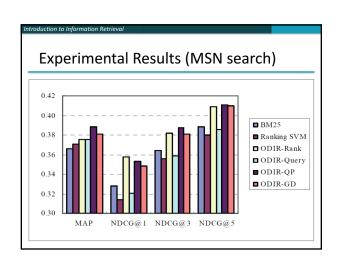
Excellent

3735 Good

20463 Fair

36375 Bad

 Detrimental 310



#### Alternative: Optimizing Rank-Based Measures [Yue et al. SIGIR 2007]

- If we think that NDCG is a good approximation of the user's utility function from a result ranking
- Then, let's directly optimize this measure
  - As opposed to some proxy (weighted pairwise prefs)
- But, there are problems ...
  - Objective function no longer decomposes
    - Pairwise prefs decomposed into each pair
  - Objective function is flat or discontinuous

# Discontinuity Example

- NDCG computed using rank positions
- Ranking via retrieval scores
- Slight changes to model parameters
  - Slight changes to retrieval scores
  - No change to ranking
  - No change to NDCG

NDCG = 0.63

NDCG discontinuous w.r.t model parameters!

	d <sub>1</sub>	d <sub>2</sub>	d <sub>3</sub>
Retrieval Score	0.9	0.6	0.3
Rank	1	2	3
Relevance	0	1	0

# Structural SVMs [Tsochantaridis et al., 2007]

- Structural SVMs are a generalization of SVMs where the output classification space is not binary or one of a set of classes, but some complex object (such as a sequence or a parse tree)
- Here, it is a complete (weak) ranking of documents for a query
- The Structural SVM attempts to predict the complete ranking for the input query and document set
- The true labeling is a ranking where the relevant documents are all ranked in the front, e.g.,

y=

An incorrect labeling would be any other ranking, e.g.,



There are an intractable number of rankings, thus an intractable number of constraints!

# Structural SVM training [Tsochantaridis et al., 2007]

Structural SVM training proceeds incrementally by starting with a working set of constraints, and adding in the most violated constraint at each iteration



#### Original SVM Problem

- Exponential constraints
- Most are dominated by a small set of "important" constraints



#### Structural SVM Approach

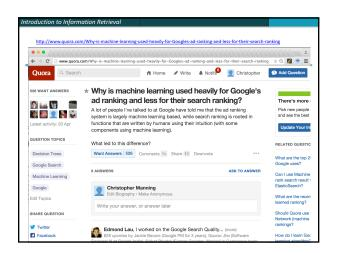
- Repeatedly finds the next most violated
- ...until a set of constraints which is a good approximation is found

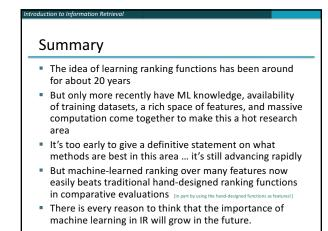
### Other machine learning methods for learning to rank

- Of course!
- I've only presented the use of SVMs for machine learned relevance, but other machine learning methods have also been used successfully
  - Boosting: RankBoost
  - Ordinal Regression loglinear models
  - Neural Nets: RankNet, RankBrain
  - (Gradient-boosted) Decision Trees

# The Limitations of Machine Learning

- Everything that we have looked at (and most work in this area) produces linear models over features
- This contrasts with most of the clever ideas of traditional IR, which are nonlinear scalings and combinations (products, etc.) of basic measurements
  - log term frequency, idf, tf.idf, pivoted length normalization
- At present, ML is good at weighting features, but not as good at coming up with nonlinear scalings
  - Designing the basic features that give good signals for ranking remains the domain of human creativity
  - Or maybe we can do it with deep learning ©





# Resources IlR secs 6.1.2–3 and 15.4 LETOR benchmark datasets Website with data, links to papers, benchmarks, etc. http://research.microsoft.com/users/LETOR/ Everything you need to start research in this area! Nallapati, R. Discriminative models for information retrieval. SIGIR 2004. Cao, Y., Xu, J. Liu, T.-Y., Li, H., Huang, Y. and Hon, H.-W. Adapting Ranking SVM to Document Retrieval, SIGIR 2006. Y. Yue, T. Finley, F. Radlinski, T. Joachims. A Support Vector Method for Optimizing Average Precision. SIGIR 2007.